GRUPA PZU | Factsheet 2023







largest insurance and banking group in CEE



PLN 468 bn

assets



38.8 thou

employees



22 mln

clients



99%

most recognizable brand in Poland



STRONG BALANCE SHEET

Solvency II >200%

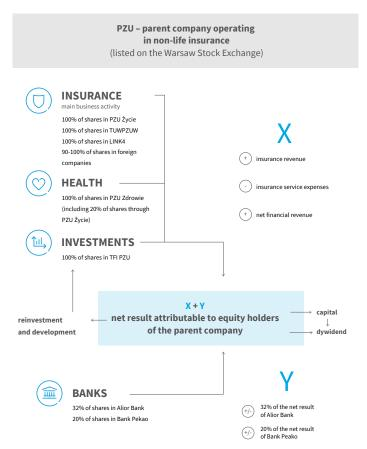
The Powszechny Zakład Ubezpieczeń Group is the largest financial conglomerate in Poland and Central and Eastern Europe. The Group is headed by PZU, which has the status leading entity in the conglomerate. PZU's traditions dating back to 1803. PZU's stock are listed on the Warsaw Stock Exchange (WSE) being part of the WIG20 index and WIG ESG (sustainability) index. PZU is one of the most highly valued companies and heavily traded stocks on the Polish stock exchange. At the end 2023, PZU's market capitalization amounted to PLN 40.8 bn. The State Treasury with a 34.19% equity stake is PZU's main shareholder.

The Group companies offer not only in life, non-life and health insurance but also in banking, investment, pension and health care products. They also render assistance services to retail clients and businesses through strategic partnerships. The Group's operations are founded on clients' trust. The Group places the client in the center of attention and integrates all areas of activity around the client. The Group's strategic ambition is to develop ecosystems, which will provide comprehensive solutions to institutional as well as individual clients. They will create new opportunities to build long-lasting relations with clients in daily life. The key elements that contribute to building an entrenched technological advantage in integrated client service include further digitization, use of artificial intelligence (AI), big data and advanced analytics, as well as mobile and omni-channel solutions. The technological transition will be supported by the use of cloud computing.

The PZU Group is committed to the development of a responsible organization, strongly emphasizing the ESG (environment, social and governance) factors in its strategy. The priority for the PZU Group is to generate benefits for its shareholders and clients in a sustainable and responsible manner. The success of the PZU Group will be built based on contemporary business models widely incorporating ESG criteria. The Group supports the development of low-carbon economy, is committed to just energy transition and encourages communities to adopt sustainable and safe lifestyles and builds a modern, responsibly-managed organization.

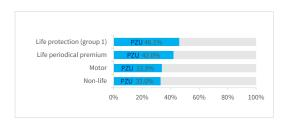
SIMPLIFIED PRESENTATION OF THE BUSINESS MODEL

MARKET POSITION





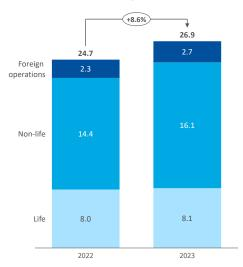
MARKET SHARE in Poland (2023)



PZU GROUP RESULTS ACCORDING TO IFRS 17

PLN million	2022	2023				
A) PZU GROUP NET OF ALIOR BANK AND BANK PEKAO						
Gross insurance revenue	24,745	26,868				
Net insurance revenue	23,619	25,354				
Insurance service expenses (net)	(19,956)	(21,335)				
Insurance service result	3,663	4,019				
Net financial revenue	881	1,168				
Net profit attributable to equity holders of the parent company	3,201	3,785				
B) BANKS: ALIOR BANK AND BANK PEKAO						
Net profit attributable to equity holders of the parent company	580	1,981				
(A+B) NET PROFIT ATTRIBUTABLE TO EQUITY HOLDERS OF THE PARENT COMPANY	3,781	5,766				

Gross insurance revenue according to IFRS 17 (PLN billion)

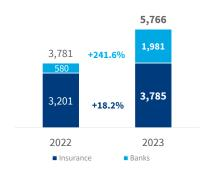


Percentage share of business segments in the operating result

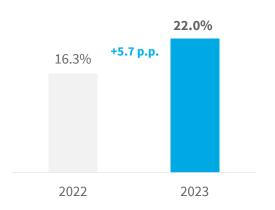
 $(adjusted \ for \ PZU's \ shares \ in \ banks \ in \ 2023)$



Net profit (PLN m)

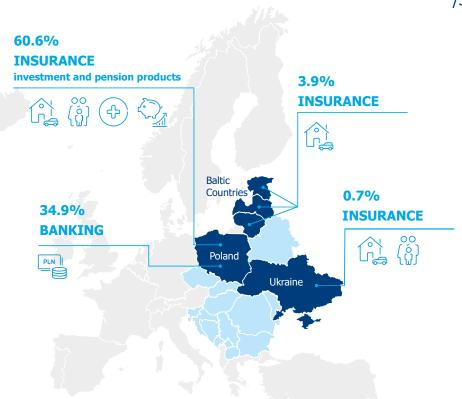


Return on equity exceeds strategic ambitions aROE



Financial strength rating and credit rating awarded to PZU by S&P

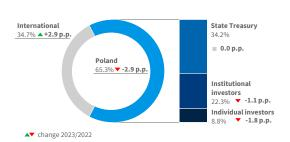




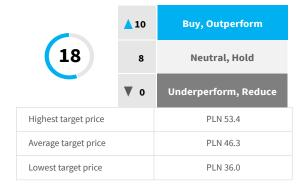
PZU'S STOCK

Number of shares	863,523,000	P/E	7.1x	Average trading value per session	PLN 70.8 m
Free float (%)	65.81%	P/BV	1.4x	Average number of trades per session	5,755
Market capitalization	PLN 40.8 bn	D/Y	6.8%4)	Average trading volume per session	436,702,363 shares

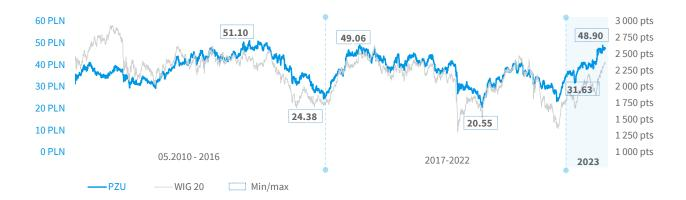
Shareholder structure (2023)



Recommendations statistics (2023)



PZU's share performance - min/max share price at session closing

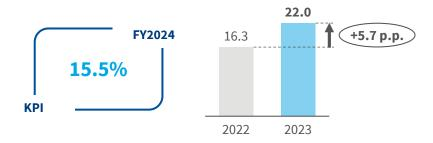


PZU's earnings per share and dividend per share



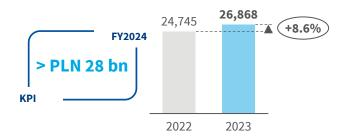
STRATEGY EXECUTION- FINANCIAL MEASURES

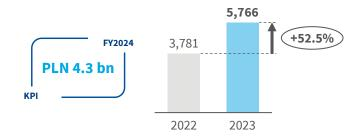
aROE⁶ (%)



GROSS INSURANCE REVENUE⁷ (PLN million)

PZU GROUP NET PROFIT⁸ (PLN million)





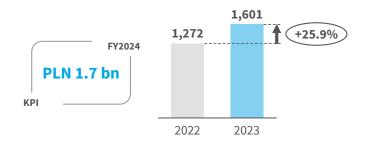
SOLVENCY II RATIO9 (%)

230 230 230 ≥ 200% KPI

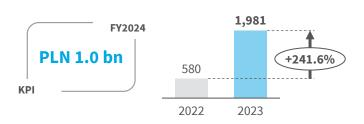
3Q22

3Q23

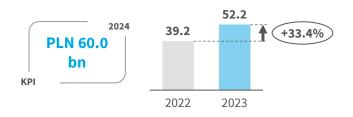
HEALTH PILLAR REVENUE (PLN million)



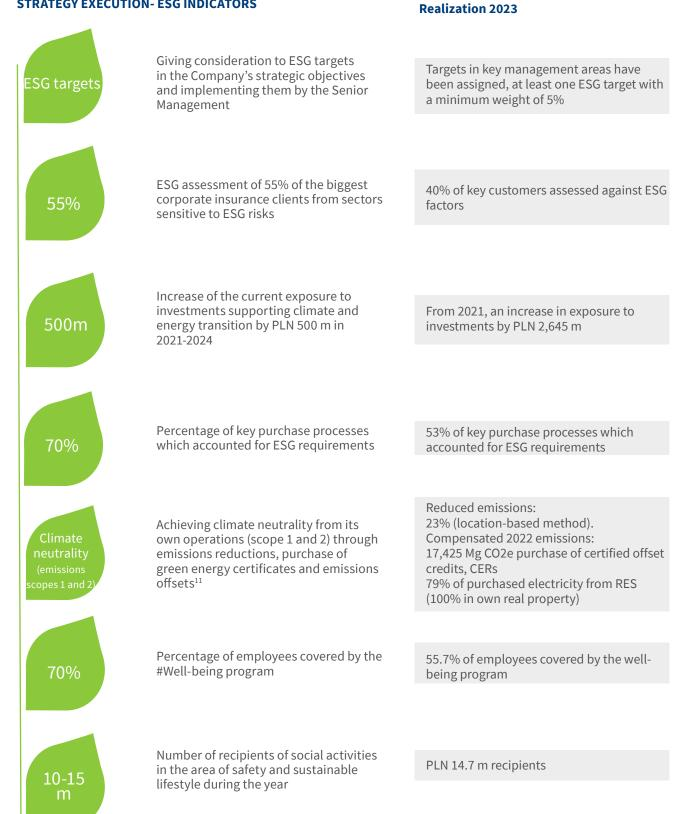
BANKS' CONTRIBUTION TO PZU GROUP'S NET RESULT (PLN million)



ASSETS UNDER MANAGEMENT¹⁰ (PLN billion)



STRATEGY EXECUTION- ESG INDICATORS



scope 2

¹⁾ aROE in 2023, attributable to owners of the parent company, annual return on equity excluding the cumulative effect of change in discount rates for valuation of insurance liabilities; 2) Non-life insurance in the PZU Group (Poland); 3) Margin for the group and individually continued insurance segment; 4) Ratio calculated as dividend (according to the year in which the right was established) compared to share price as at the end of the previous reporting year; 51 In 2013, the dividend was paid out from the excess capitals (PLN 2 per share); (a) Adjusted return on equity (aROE %). Calculated on the equity basis excluding other comprehensive income from insurance operations (being the impact of changes in the macroeconomic environment on the PZU Group's capital base); $^{\gamma_1}$ PZU Group's gross insurance revenue; a) Net profit attributable to the equity holders of the parent company; 3) With the exception of the rules included in the circular letter of the KNF to insurance companies dated 16.04.2021; 10) External client assets under management of TFI PZU, Pekao TFI and Alior TFI; 11) Climate neutrality in PZU and PZU Życie in terms of emissions unders scope 1 and



CONTACT FOR INVESTORS::

Magdalena Komaracka, CFA, IR Director

Piotr Wiśniewski, IR Manager

PZU SA rondo Ignacego Daszyńskiego 4 00-843 Warszawa <u>ir@pzu.pl</u>

www.pzu.pl/ri



+48 22 582 22 93

+48 22 582 26 23



mkomaracka@pzu.pl



pwisniewski@pzu.pl